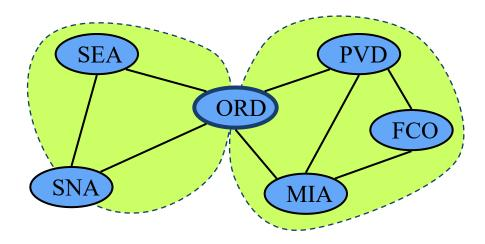
Biconnectivity



Outline and Reading

Definitions (6.3.2)

- Separation vertices and edges
- Biconnected graph
- Biconnected components
- Equivalence classes
- Linked edges and link components

Algorithms (6.3.2)

- Auxiliary graph
- Proxy graph

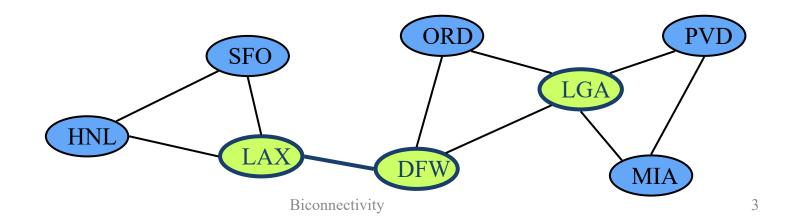
Separation Edges and Vertices

Let *G* be a connected graph

- A separation edge of *G* is an edge whose removal disconnects *G*. Ex: (DFW,LAX) is a separation edge
- A separation vertex of *G* is a vertex whose removal disconnects *G*. Ex: DFW, LGA and LAX are separation vertices

Applications:

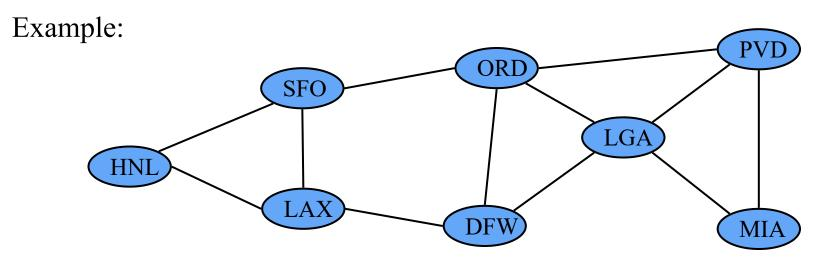
• Separation edges and vertices represent single points of failure in a network and are critical to the operation of the network.



Biconnected Graph

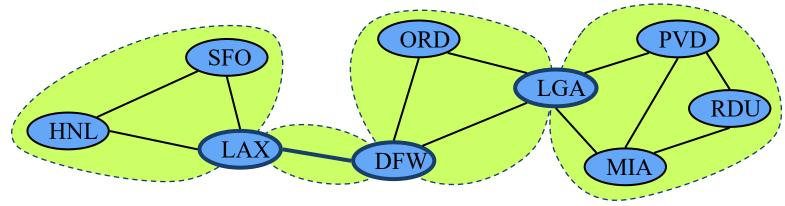
Equivalent definitions of a biconnected graph G:

- Graph *G* has no separation edges and no separation vertices.
- For any two vertices *u* and *v* of *G*, there are two disjoint simple paths between *u* and *v* (i.e., two simple paths between *u* and *v* that share no other vertices or edges).
- For any two vertices *u* and *v* of *G*, there is a simple cycle containing *u* and *v*.



Biconnected Components

- Biconnected component of a graph *G*
 - A maximal biconnected subgraph of G, or
 - A subgraph consisting of a separation edge of G and its end vertices
- Interaction of biconnected components
 - An edge belongs to exactly one biconnected component
 - A nonseparation vertex belongs to exactly one biconnected component
 - A separation vertex belongs to two or more biconnected components
- Example of a graph with four biconnected components:



5

Equivalence Classes

Given a set S, a relation R on S is a set of ordered pairs of elements of S, i.e., R is a subset of $S \times S$

- An <u>equivalence relation</u> R on S satisfies the following properties Reflexive: R(x,x) is true for each xSymmetric: R(x,y) = R(y,x) for each x,yTransitive: $R(x,y) \wedge R(y,z) \rightarrow R(x,z)$ for each x,y,z
- An equivalence relation **R** on **S** induces a partition of the elements of **S** into <u>equivalence classes</u>

Example (connectivity relation among the vertices of a graph):

- Let *V* be the set of vertices of a graph *G*
- Define the relation $C = \{(v,w) \in V \times V \text{ such that } G \text{ has a path from } v \text{ to } w\}$
- Relation *C* is an equivalence relation
- The equivalence classes of relation *C* are the vertices in each connected component of graph *G*

Link Relation

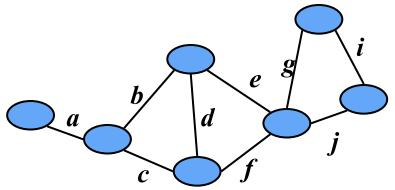
Edges *e* and *f* of connected graph *G* are **linked** if

- e = f, or
- **G** has a simple cycle containing **e** and **f**

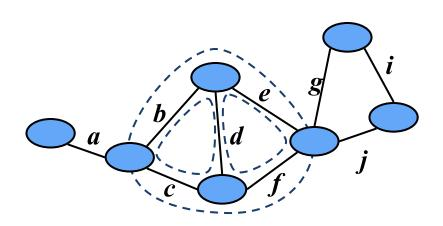
Theorem: The link relation on the edges of a graph is an equivalence relation.

Proof Sketch:

- The reflexive and symmetric properties follow from the definition
- For the transitive property, consider two simple cycles sharing an edge



Equivalence classes of linked edges: $\{a\} \ \{b, c, d, e, f\} \ \{g, i, j\}$

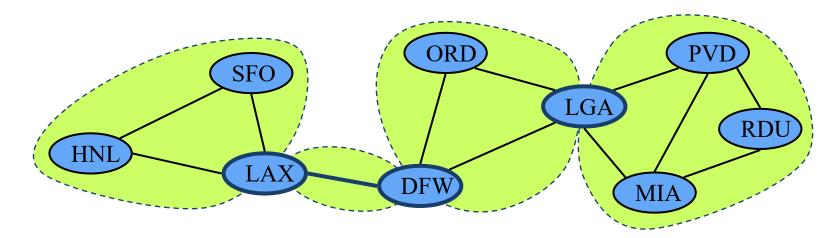


Link Components

The link components of a connected graph G are the equivalence classes of edges with respect to the link relation

A biconnected component of G is the subgraph of G induced by an equivalence class of linked edges

- A separation edge is a single-element equivalence class of linked edges
- A separation vertex has incident edges in at least two distinct equivalence classes of linked edge

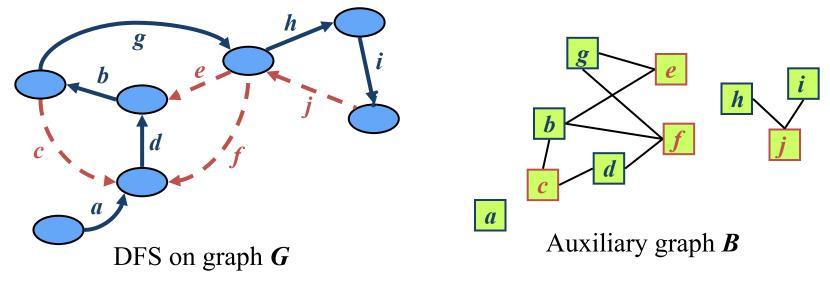


Auxiliary Graph

Auxiliary graph B for a connected graph G

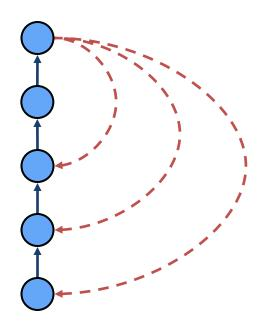
- Associated with a DFS traversal of *G*
- The vertices of **B** are the edges of **G**
- For each back edge e of G, B has edges $(e,f_1), (e,f_2), \dots, (e,f_k)$, where f_1, f_2, \dots, f_k are the discovery edges of G that form a simple cycle with e

The connected components of B correspond to the link components of \boldsymbol{G}

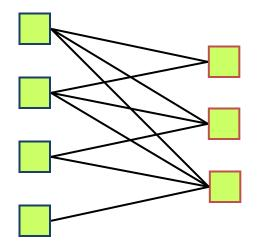


Auxiliary Graph (cont.)

In the worst case, the number of edges of the auxiliary graph is proportional to *nm*.



DFS on graph *G*



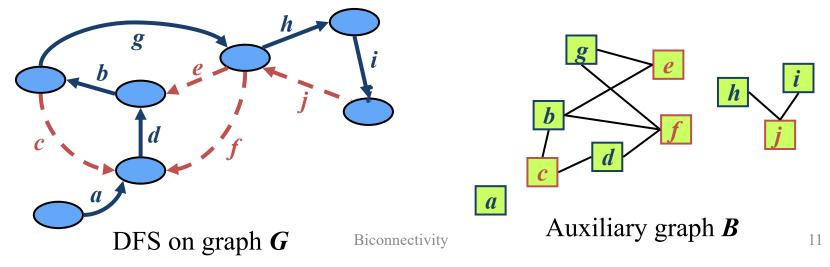
Auxiliary graph **B**

An Algorithm to Compute Biconnected Components

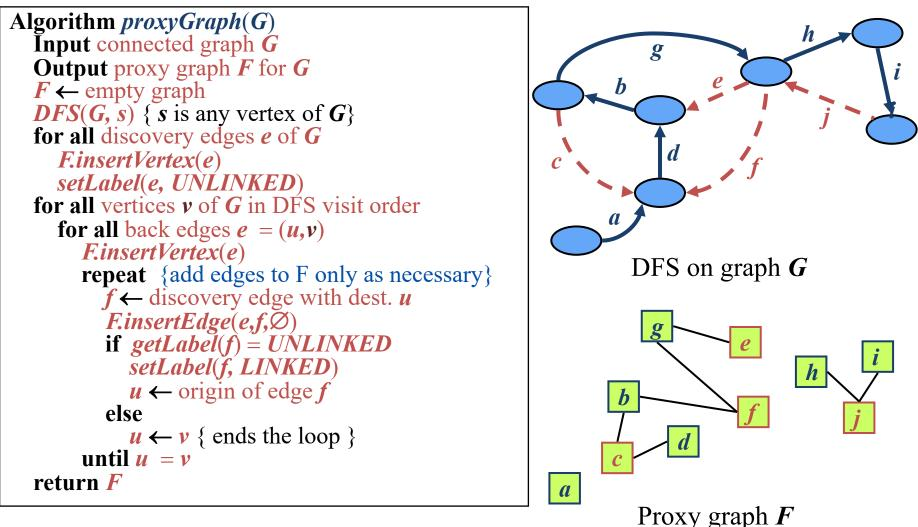
- 1. Perform DFS traversal on G
- 2. Compute auxiliary graph B
- 3. Compute connected components of B
- 4. For each connected component of B, output vertices of B (edges of G) as a link component of G

Running time is *O*(*nm*). Why?

Can we do better?



Proxy Graph



Proxy Graph (cont.)

Proxy graph F for a connected graph G

- Spanning forest of the auxiliary graph **B**
- Has m vertices and O(m) edges
- Can be constructed in O(n + m) time
- Its connected components (trees) correspond to the link components of *G*

Given a graph G with n vertices and medges, we can compute the following in O(n+m) time

- The biconnected components of *G*
- The separation vertices of *G*
- The separation edges of *G*

