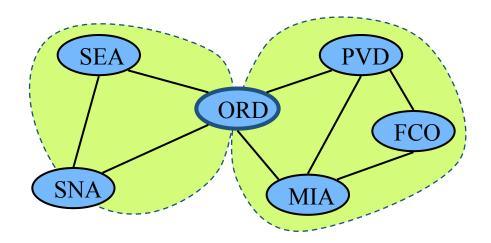
## Biconnectivity



#### Outline and Reading

#### Definitions (6.3.2)

- Separation vertices and edges
- Biconnected graph
- Biconnected components
- Equivalence classes
- Linked edges and link components

#### Algorithms (6.3.2)

- Auxiliary graph
- Proxy graph

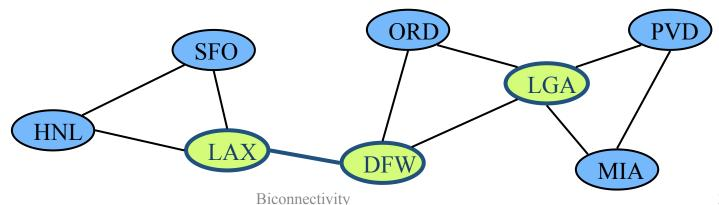
## Separation Edges and Vertices

#### Let **G** be a connected graph

- A separation edge of *G* is an edge whose removal disconnects *G*. Ex: (DFW,LAX) is a separation edge
- A separation vertex of G is a vertex whose removal disconnects G. Ex: DFW, LGA and LAX are separation vertices

#### Applications:

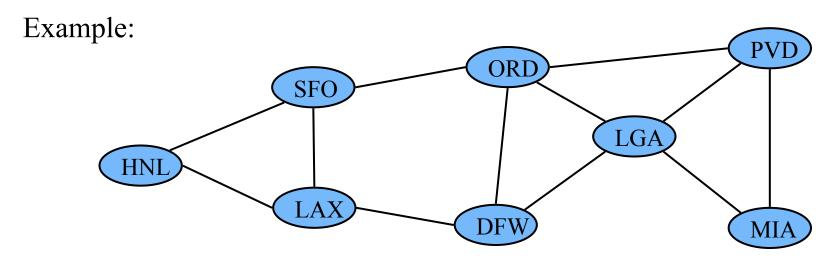
• Separation edges and vertices represent single points of failure in a network and are critical to the operation of the network.



#### Biconnected Graph

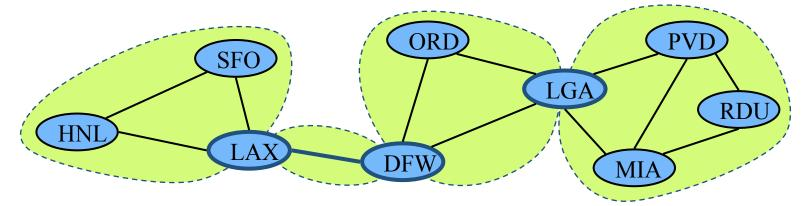
Equivalent definitions of a biconnected graph G:

- Graph G has no separation edges and no separation vertices.
- For any two vertices u and v of G, there are two disjoint simple paths between u and v (i.e., two simple paths between u and v that share no other vertices or edges).
- For any two vertices *u* and *v* of *G*, there is a simple cycle containing *u* and *v*.



### **Biconnected Components**

- Biconnected component of a graph G
  - A maximal biconnected subgraph of G, or
  - A subgraph consisting of a separation edge of G and its end vertices
- Interaction of biconnected components
  - An edge belongs to exactly one biconnected component
  - A nonseparation vertex belongs to exactly one biconnected component
  - A separation vertex belongs to two or more biconnected components
- Example of a graph with four biconnected components:



#### **Equivalence Classes**

Given a set S, a relation R on S is a set of ordered pairs of elements of S, i.e., R is a subset of  $S \times S$ 

• An equivalence relation R on S satisfies the following properties

Reflexive: R(x,x) is true for each x

Symmetric: R(x,y) = R(y,x) for each x,y

Transitive:  $R(x,y) \wedge R(y,z) \longrightarrow R(x,z)$  for each x,y,z

• An equivalence relation R on S induces a partition of the elements of S into equivalence classes

Example (connectivity relation among the vertices of a graph):

- Let V be the set of vertices of a graph G
- Define the relation  $C = \{(v, w) \in V \times V \text{ such that } G \text{ has a path from } v \text{ to } w\}$
- Relation C is an equivalence relation
- The equivalence classes of relation C are the vertices in each connected component of graph G

#### Link Relation

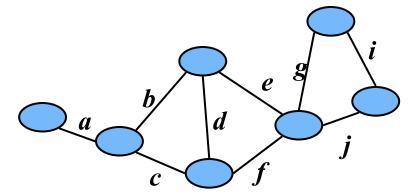
Edges *e* and *f* of connected graph *G* are **linked** if

- e = f, or
- G has a simple cycle containing e and f

**Theorem**: The link relation on the edges of a graph is an equivalence relation.

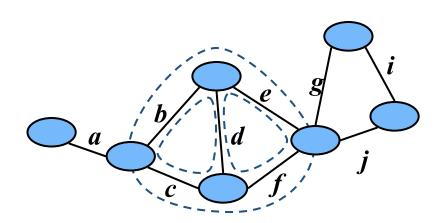
#### **Proof Sketch:**

- The reflexive and symmetric properties follow from the definition
- For the transitive property, consider two simple cycles sharing an edge



Equivalence classes of linked edges:

$$\{a\}\ \{b, c, d, e, f\}\ \{g, i, j\}$$

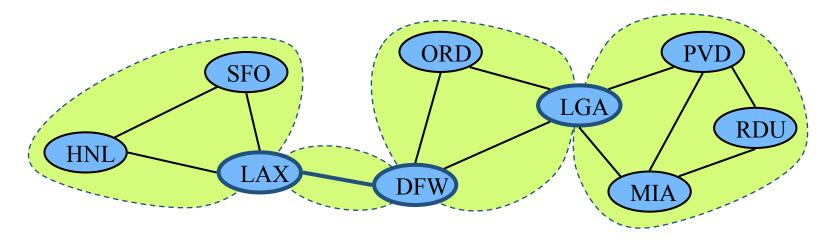


#### Link Components

The link components of a connected graph G are the equivalence classes of edges with respect to the link relation

A biconnected component of *G* is the subgraph of *G* induced by an equivalence class of linked edges

- A separation edge is a single-element equivalence class of linked edges
- A separation vertex has incident edges in at least two distinct equivalence classes of linked edge

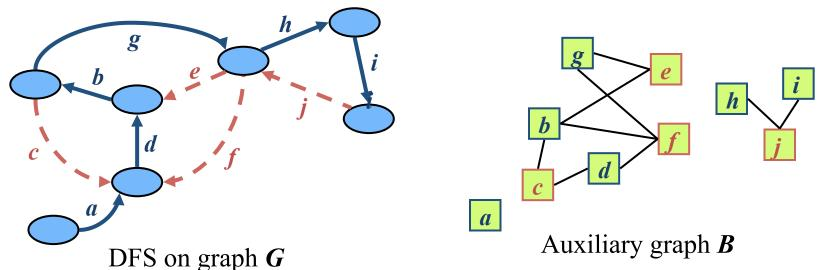


## **Auxiliary Graph**

Auxiliary graph **B** for a connected graph **G** 

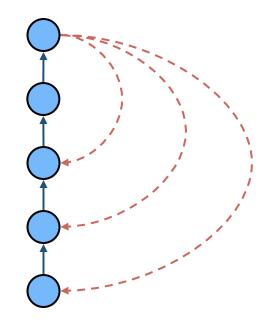
- Associated with a DFS traversal of *G*
- The vertices of **B** are the edges of **G**
- For each back edge e of G, B has edges  $(e,f_1)$ ,  $(e,f_2)$ , ...,  $(e,f_k)$ , where  $f_1, f_2, ..., f_k$  are the discovery edges of G that form a simple cycle with e

The connected components of B correspond to the link components of G

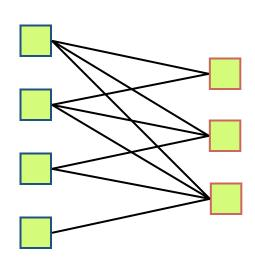


## Auxiliary Graph (cont.)

In the worst case, the number of edges of the auxiliary graph is proportional to *nm*.



DFS on graph G



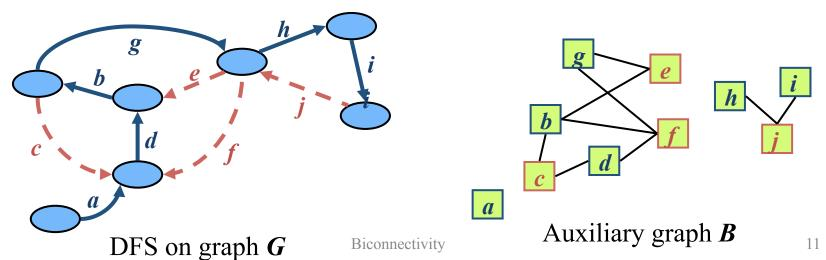
Auxiliary graph **B** 

# An Algorithm to Compute Biconnected Components

- 1. Perform DFS traversal on G
- 2. Compute auxiliary graph B
- 3. Compute connected components of B
- 4. For each connected component of B, output vertices of B (edges of G) as a link component of G

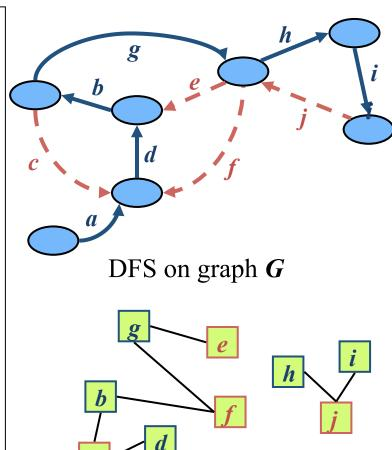
Running time is O(nm). Why?

Can we do better?



## Proxy Graph

```
Algorithm proxyGraph(G)
Input connected graph G
Output proxy graph F for G
F \leftarrow \text{empty graph}
DFS(G, s) { s is any vertex of G}
for all discovery edges e of G
   F.insertVertex(e)
   setLabel(e, UNLINKED)
for all vertices v of G in DFS visit order
   for all back edges e = (u,v)
      F.insertVertex(e)
        repeat {add edges to F only as necessary}
        f \leftarrow discovery edge with dest. u
        F.insertEdge(e,f,\emptyset)
        if F.getLabel(f) = UNLINKED
           setLabel(f, LINKED)
           u \leftarrow \text{origin of edge } f
        else
           u \leftarrow v { ends the loop }
      until u = v
return F
```



Proxy graph *F* 

Biconnectivity 12

a

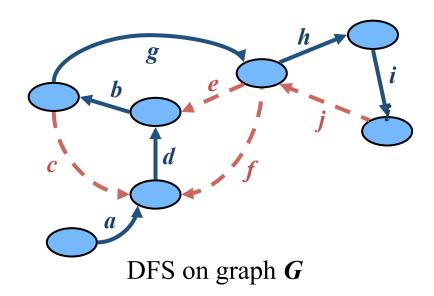
## Proxy Graph (cont.)

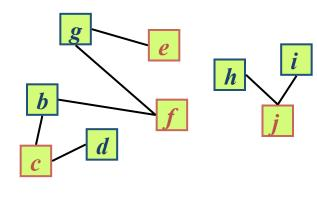
Proxy graph F for a connected graph G

- Spanning forest of the auxiliary graph **B**
- Has m vertices and O(m) edges
- Can be constructed in O(n + m) time
- Its connected components (trees) correspond to the link components of *G*

Given a graph G with n vertices and m edges, we can compute the following in O(n+m) time

- The biconnected components of *G*
- The separation vertices of *G*
- The separation edges of *G*





Proxy graph F

a